
X-Light-E **II**1 Inch Super Thin LED Mini Spotlight

Catalog #	Prepared by		LiteHarbor
Project	Date		
Notes			



Description

X-Light Π series, it provides a quick and convenient installation method, provides the solution of the edge of architecture lighting, and makes a big breakthrough in the use and design. 1 inch (\varnothing 25mm) of the light-emitting surface the size to achieve the ultimate.

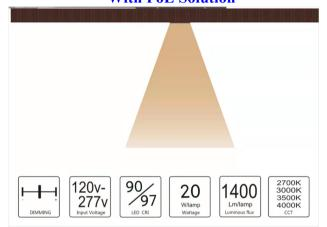
Features

- X-light-E with square and circular light emission effect.
- Use big brand COB light source with high luminous efficiency (140lm/w) and long service life (80000 hours).
- Professional light distribution devices, no glare, perfect control light, spot even transition.
- Easy to change light sources, and multiple trim can share one housing.

Lamp Body

- Ultra thin, the height of the whole lamp is only 23mm.
- Ultra small light emitting surface, only 1 inch (\varnothing 25mm).
- All-in-one die casting lamp body with unique appearance.
- Double-sided heat dissipation, can be made into IC type directly.
- The anti-pull device is hidden inside the lamp body.

X-Light-E LED Mini Spotlight With PoE Solution







Advantages of PoE Solution

Liteharbor's X-Light-E adopt Cat 6/Cat 7/Cat 8 Ethernet Cable with UL Listed.PoE technology sends 10/45 Gbps of data and 30W, 60W up to 90W of power budget to devices over Cat7 and Cat8 Ethernet cables for a maximum distance of 100m..

PoE lighting uses Power over Ethernet technology to connect, monitor, and control LED light fixtures used in smart building solutions. Smart PoE lighting reduces installation and operating costs by more than half and helps building owners meet wellness and sustainability goals.





*Other special requirements please contact with our sales.



Liteharbor Lighting Technology Co., Ltd.

New Industry Area Hecun Danzao Town

Nanhai Foshan City Guangdong China

TEL: +86-757-8180 8687

FAX: +86-757-8180 8685

E-mail: info@liteharbor.com

Website: www.liteharbor.com

Specifications subject to change w/o notice

Power Supply

- Wide voltage input 120-277VAC, 50/60 Hz, 0-10V dimming, constant voltage and constant current mode.
- The power has UL listed, can be applied to a variety of applications.
- Integrated power supply, easy to replace the power supply.
- The input voltage of each lamp is 24V, the load termin can be used independently.
- Each luminaire is connected in parallel, one power supply can simultaneously control the use of five lamps.

Applications

Apply to residential, offices, hotels, shopping mall stores etc.

Mounting And Maintenance

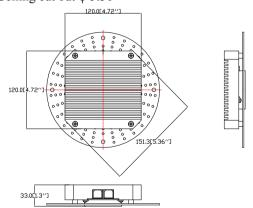
- Remodel and new construction optional.
- Wide range of applications, it can be installed in different ceiling thickness, is the real universal type downlight.
- Cut-out dimensions 142*142mm.
- The subsequent decoration is also convenient and quick.
- There is no welding between the light source and the power supply. Can replace the LED lamp beads according to the demand.

Listing / Warranty

- ETL listed to US and Canadian standards for damp location W/Feed through.
- 5 Year Limited Warranty.

Dimensions

Ceiling cut out φ 5.36"



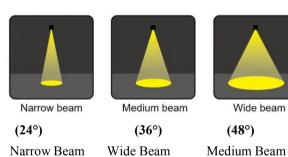
Lamp

Wattage	20W Max./lamp	
Input Voltage	120-277V/24V (PoE Scheme)	
CCT	3000K/4000K/5000K/6500K	
CRI	90+/95+/97+	
Luminous Flux	85lm/lamp	
Beam Angle	24°/36°/48°	
Light source	COB	
Life span	5-Year	

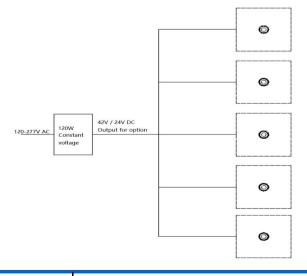
Power Supply

= o mor suppry	
Wattage	120W Max .
Input Voltage	120-277V AC
Frequency	50/60 Hz
Output Voltage	24V
Electric current	3.4A Max .
Power Factor	>0.9
Dimming	0-10V Dimming

Optics



Wiring Diagram



*Other special requirements please contact with our sales.



Liteharbor Lighting Technology Co., Ltd.New Industry Area Hecun Danzao Town
Nanhai Foshan City Guangdong China

TEL: +86-757-8180 8687


FAX: +86-757-8180 8685

E-mail: info@liteharbor.com


Website: www.liteharbor.com

Specifications subject to change w/o notice

Reflector

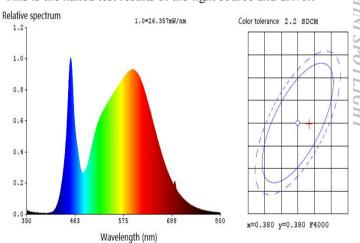


Finish



Spectrogram

This is the naked test results of the light source and driver.



Line Pressure Drop Reference Table

Drive power supply output line voltage drop reference table (Uout=42V/24V Plamp=16W Voltage drop≤5%)

	18AWG	16AWG	14AWG	12AWG	10AWG
1 Light	≤270m	≤450m	≤700m	≤1100m	≤1800m
2 Lights	≤130m	≤220m	≤350m	≤550m	≤900m
3 Lights	≤60m	≤110m	≤170m	≤270m	≤450m
4 Lights	≤30m	≤55m	≤80m	≤130m	≤220m
5 Lights	≤15m	≤25m	≤40m	≤60m	≤110m

*Other special requirements please contact with our sales.



Liteharbor Lighting Technology Co., Ltd.New Industry Area Hecun Danzao Town
Nanhai Foshan City Guangdong China

TEL: +86-757-8180 8687 FAX: +86-757-8180 8685 E-mail: info@liteharbor.com Website: www.liteharbor.com

Specifications subject to change w/o notice

Ordering Guide

X-Light II Series	Mounting	Wattage	Color Temperature
□ X-light-E I	□ RD Remodel	\Box 16 16W/lamp	\Box 30K 3000K
	□ NC New Construction	$ \ \Box 20 \mid 20W/lamp$	$\Box \ \ 40K \mid 4000K$
			□ 50K 5000K
			□ 65K 65000K
			□ DW Dim to Warm
			□ TW Tunable White

Input Voltage	Dimmable	Luminous Flux	Optics	Hebarbar
□ 120 120V	☐ Triac Triac dimming	$\square \ 1400 \mid 1400lm$	□ 24 24°	
□ U 120V-277V	\Box 0-10V 0-10V dimming	$\square \ 1700 \mid 1700lm$	□ 36 36°	
\Box PoE 24V (PoE Scheme)			□ 48 48°	

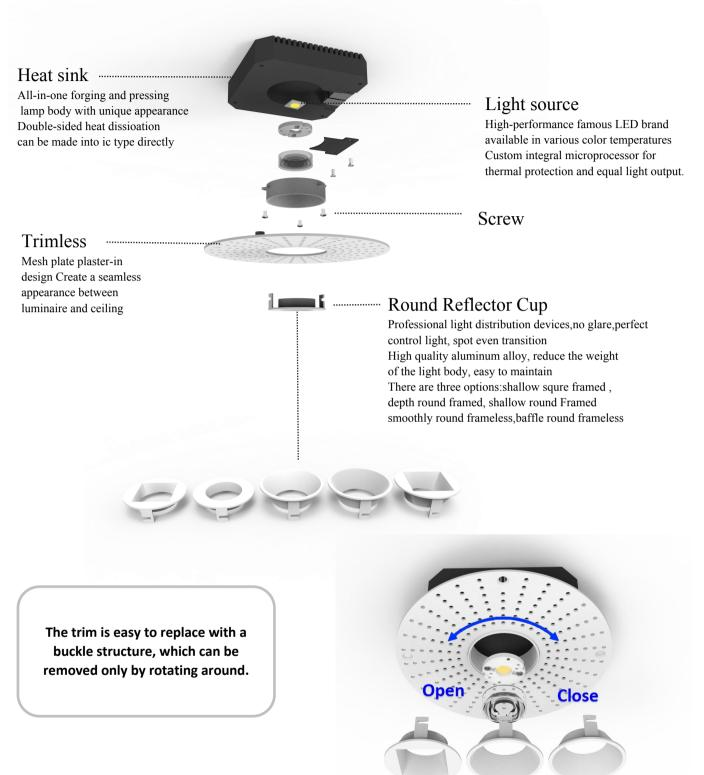
Reflector	Finish	CRI	Light Source
☐ SSF Shallow Square Framed	□ WH White	□ 90 90+	□ CREE
□ DSF Depth Square Framed	□ BK Black	□ 95 95+	□ Citizen
☐ SRF Shallow Round Framed	☐ SN Satin Nickel	□ 97 97+	□ Epistar
☐ SRFL Smoothly Round Frameless			□ Seoul
□ BRFL Baffle Round Frameless			□ Osram

Install Accessories	Ethernet Cable
☐ Ceiling Tapper	□ C6 Cat6
☐ Ethernet Cable	□ C7 Cat7
□ RJ45 Connectors	□ C8 Cat8
□ RJ45 Crimp Tool Kit	

^{*}Other special requirements please contact with our sales.



Explosive View



*Other special requirements please contact with our sales.



Liteharbor Lighting Technology Co., Ltd. New Industry Area Hecun Danzao Town Nanhai Foshan City Guangdong China TEL: +86-757-8180 8687 FAX: +86-757-8180 8685

E-mail: info@liteharbor.com

Website: www.liteharbor.com

Specifications subject to change w/o notice

Ethernet Cables Reference



Attribute	Cat 6	Cat 7	Cat 8
Frequency	250 MHz	600MHz	2000MHz
Transmission speed	1Gbps/10 Gbps	10 Gbps	25 Gbps/40 Gbps
Distance	100m	100m	30m
Number of Connectors in Channel	4	4	2
Cable Construction	UTP or Shielded	Shielded	Shielded
Connector Type	RJ45	RJ45	RJ45
AWG	24 AWG	30 AWG	26AWG

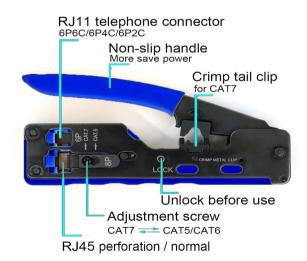
RJ45 Connectors

Modular plug clear plastic easy to DIY ethernet cable when you need.



Crimp Tool Kit

All-in-one RJ11/RJ12/RJ45 Modular Tool,Pass-Through Wire Stripper Cutter Crimper for Cat5/5e Cat6/6a Cat7 Cat8 Modular Plugs Connectors with Dovetail Clip.



*Other special requirements please contact with our sales.

Ceiling Tapper

Patented circular tooth tapper, Simple operation, the ceiling cut hole quickly.



PoE SwitchNot supplied by Liteharbor.





Liteharbor Lighting Technology Co., Ltd.New Industry Area Hecun Danzao Town
Nanhai Foshan City Guangdong China

TEL: +86-757-8180 8687 FAX: +86-757-8180 8685

E-mail: info@liteharbor.com

Website: www.liteharbor.com

Specifications subject to change w/o notice